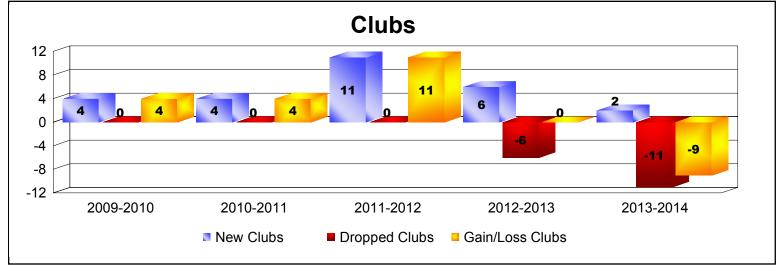
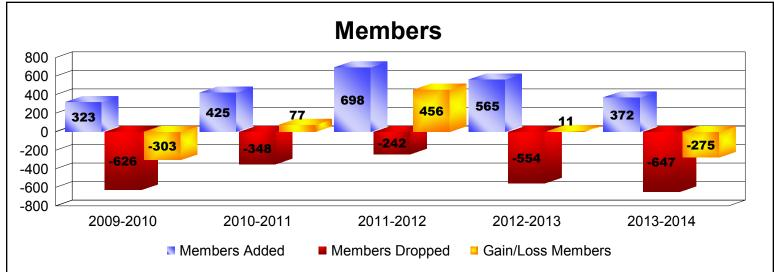
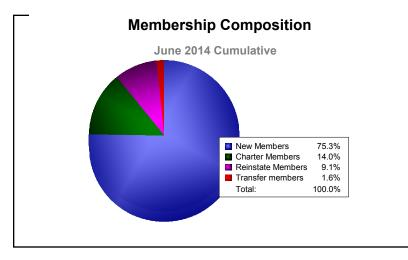
District 316 B

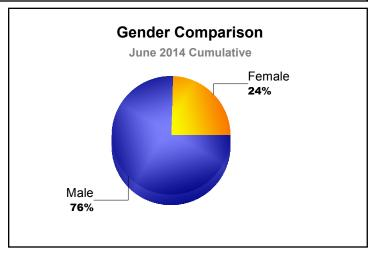
As of June 2014 Cumulative

Year	New Clubs	Dropped Clubs	Gain/ Loss Clubs	New Members	Charter Members	Reinstate Members	Transfer Members	Total Member Added	Total Members Dropped	Gain/ Loss Members
2009-2010	4	0	4	146	108	58	11	323	-626	-303
2010-2011	4	0	4	284	113	26	2	425	-348	77
2011-2012	11	0	11	409	258	21	10	698	-242	456
2012-2013	6	-6	0	363	143	51	8	565	-554	11
2013-2014	2	-11	-9	280	52	34	6	372	-647	-275
Average	5	-3	2	296	135	38	7	477	-483	-7









MBR0065 Page 1 of 1 9/2/2014 12:31:28PM